

DISCLAIMER



THIS DOCUMENT, ITS PRESENTATION AND ITS CONTENTS ARE CONFIDENTIAL AND ARE BEING PROVIDED TO YOU SOLELY FOR YOUR INFORMATION AND MAY NOT BE COPIED, RECORDED, RETRANSMITTED, FURTHER DISTRIBUTED TO ANY OTHER PERSON OR PUBLISHED. IN WHOLE OR IN PART, BY ANY MEDIUM OR IN ANY FORM FOR ANY PURPOSE. FAILURE TO COMPLY WITH THIS RESTRICTION MAY CONSTITUTE A VIOLATION OF APPLICABLE SECURITIES LAWS.

This document and any question and answer session that follows the oral presentation do not contain all of the information that is material to an investor. By attending the meeting where this presentation is made, or by receiving and using this presentation and/or accepting a copy of this document, you agree to be bound by the following limitations and conditions and, in particular, will be taken to have represented, warranted and undertaken that you have read and agree to comply with the contents of this disclaimer including, without limitation, the obligation to keep this document and its contents confidential. This presentation does not constitute an offer or invitation to sell, or any solicitation of any offer to subscribe for or purchase any securities, and nothing contained herein shall form the basis of any contract or commitment whatsoever. No reliance may be placed for any purposes whatsoever on the information contained in this presentation or on its completeness, accuracy or fairness. This presentation has not been approved by the Central Bank of Ireland or any other competent authority.

This presentation has been prepared by PJSC Koks (the "Company") solely for use at a presentation to be held in connection with the proposed offering of loan participation notes issued by KOKS Finance D.A.C. (the "Offering"). The information contained in this document is only current as of the date of the presentation and is subject to further verification and amendment in any way without liability or notice to any person. The opinions presented herein are based on general information gathered at the time of writing and are subject to change without notice. We rely on information obtained from sources believed to be reliable but do not guarantee its accuracy or completeness. In giving the presentation, neither the Company nor its respective advisers and/or agents undertake any obligation to provide the recipient with access to any additional information or to update this presentation or any additional information or to correct any inaccuracies in any such information which may become apparent.

Investors and prospective investors in securities of the Company are required to make their own independent investigation and appraisal of the business and financial condition of the Company and the nature of the securities. Any decision to purchase securities in the context of the proposed Offering, if any, should be made solely on the basis of information contained in an offering circular or prospectus published in relation to such Offering. No reliance may be placed for any purpose whatsoever on the information contained in this presentation, or any other material discussed verbally, or on its completeness, accuracy or fairness. This presentation does not constitute a recommendation regarding securities of the Company.

Neither this presentation nor any copy of it may be taken or transmitted into, or distributed, directly or indirectly in, the United States of America, its territories or possessions. This presentation is not an offer or solicitation to purchase or subscribe for securities in the United States. The securities proposed in the Offering have not been and will not be registered under the U.S. Securities Act of 1933, as amended (the "Securities Act") and may not be offered or sold in the United States absent registration with the United States Securities and Exchange Commission or an exemption from registration under the Securities Act. We do not intend to register any portion of the proposed Offering under the applicable securities laws of the United States or conduct a public offering of any securities in the United States. Subject to certain exceptions, the securities may not be offered or sold within the United States or to U.S. persons as that term is defined in Regulation S of the Securities Act. Any failure to comply with these restrictions may constitute a violation of U.S. securities laws. The distribution of this document in other jurisdictions may also be restricted by law, and persons into whose possession this document comes should inform themselves about, and observe, any such restrictions.

This document is an advertisement and is not a prospectus for the purposes of the Prospectus Directive. A prospectus Directive is intended to be published, which, if published, can be obtained in accordance with applicable rules of the Prospectus Directive. Investors should not subscribe for any securities referred to in this document except on the basis of the information contained in the prospectus relating to the securities. The expression "Prospectus Directive" means Directive 2003/71/EC (and amendments thereto, including Directive 2010/73/EU, to the extent implemented in any relevant Member State) and includes any relevant implementing measure in the relevant Member State.

This document is only being distributed to and is only directed at (i) persons who are outside the United Kingdom or (ii) to investment professionals falling within Article 19(5) of the Financial Services and Markets Act 2000 (Financial promotion) Order 2005 (the "Order") or (iii) high net worth entities, and other persons to whom it may lawfully be communicated, falling within Article 49(2)(a) to (d) of the Order or (iv) persons to whom any invitation or inducement to engage in investment activity can be communicated in circumstances in which section 21(1) of the Financial Services and Markets Act 2000, as amended (the "FSMA") does not apply (all such persons together being referred to as "relevant persons"). Any securities described herein are only available to, and any invitation, offer, or agreement to subscribe, purchase or otherwise acquire such securities will be engaged in only with, relevant persons.

Any person who is not a relevant person should not act or rely on this document or any of its contents. Information in this presentation is not an offer, or an invitation to make offers, sell, purchase, exchange or transfer any securities in Russia or to or for the benefit of any Russian person and does not constitute an advertisement or offering of securities in Russia within the meaning of Russian securities laws and must not be passed on to third parties or otherwise be made publicly available in Russia. The securities have not been and will not be registered in Russia or admitted to "placement" and/or "public circulation" in Russia. The securities are not intended for "placement" or "circulation" in Russia, except and to the extent permitted by Russian law.

Forward-looking statements

Certain statements in this presentation are not historical facts and are "forward-looking". Examples of such forward-looking statements include, but are not limited to: projections or expectations of revenues, income (or loss), earnings (or loss) per share, dividends, capital structure or other financial items or ratios; statements of our plans, objectives or goals, including those related to products or services; statements of future economic performance; and statements of assumptions underlying such statements. Words such as "believes", "anticipates", "expects", "estimates", "intends", "plans", "outlook" and similar expressions are intended to identify forward-looking statements but are not the exclusive means of identifying such statements.

By their very nature, forward-looking statements involve inherent risks and uncertainties, both general and specific, and risks exist that the predictions, forecasts, projections and other forward-looking statements will not be achieved. You should be aware that a number of important factors could cause actual results to differ materially from the plans, objectives, expectations, estimates and intentions expressed in such forward-looking statements. You should therefore carefully consider the foregoing factors and other uncertainties and events, especially in light of the political, economic, social and legal environment in which we operate. Such forward-looking statements speak only as of the date on which they are made, and we do not undertake any obligation to update or revise any of them, whether as a result of new information, future events or otherwise. We do not make any representation, warranty or prediction that the results anticipated by such forward-looking statements will be achieved, and such forward-looking statements represent, in each case, only one of many possible scenarios and should not be viewed as the most likely or standard scenario.

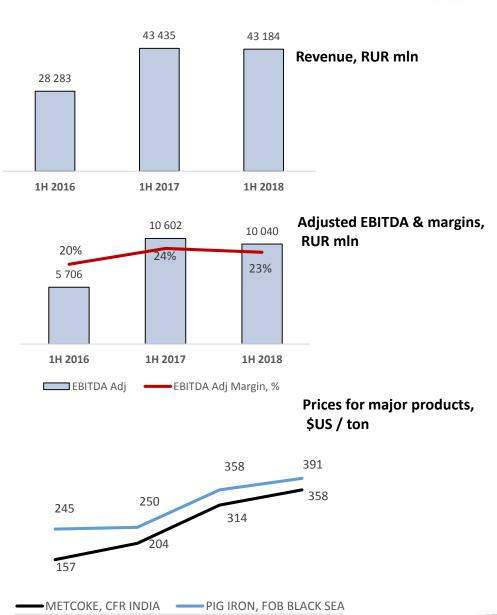


1H 2018 KEY FINANCIAL HIGHLIGHTS



IFRS financial highlights, RUB mln

	1H 2018	1H 2017	Change,%
Revenue	43,184	43,435	(1)
Cost of sales	(28,470)	(28,738)	(1)
EBITDA	9,024	9,279	(3)
EBITDA margin, %	21	21	-
Adjusted EBITDA LTM*	18,754	19,001	(1)
Adj. EBITDA margin, %	23	24	-
Profit for the period	2,063	4,314	(52)
Profit margin, %	5	10	-
Capex	(5,053)	(5,253)	(4)
Total Debt	65,850	59,015**	12
Short term debt	11,788	10,769**	9
Cash & equivalents	12,103	8,978**	35
Net Debt	53,747	50,037**	7
Net Debt/ Adjusted EBITDA	2.87	2.59	-
Net cash from operating activities	10,552	4,854	117
Free cash flow	5,499	(399)	-



2016

2017

1H 2018

2015

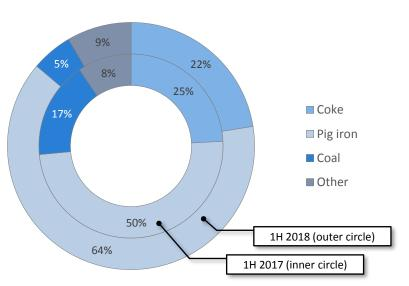
^{*}Adjusted (loan covenant) EBITDA is calculated as earnings before income tax, interest expense, exchange gain/loss, depreciation, amortization, impairment and other non-cash items

^{**} As at December 31, 2017.

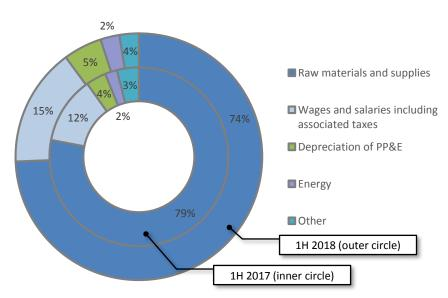
REVENUE & COGS COMPOSITION



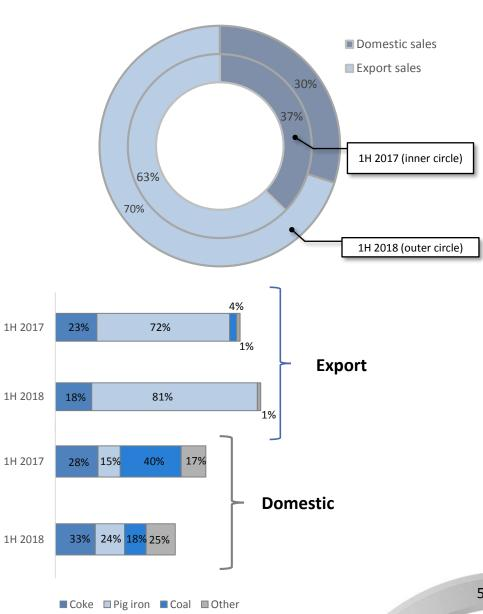
Revenue by product



Cost of sales breakdown



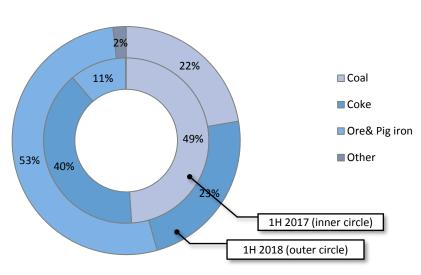
Revenue by area



EBITDA COMPOSITION



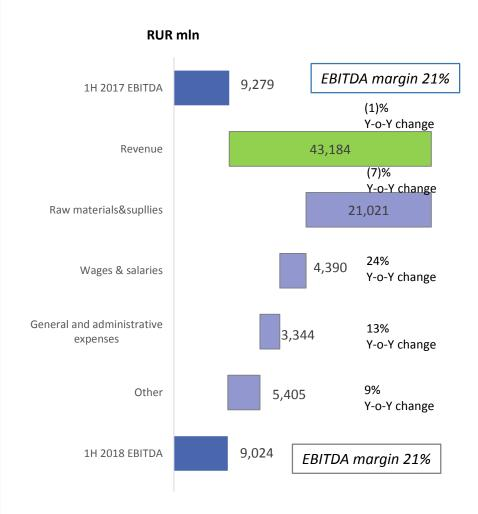
EBITDA by segment



EBITDA by segment, RUR mln	1H 2018	1H 2017	Change, %
Coal	2,010	4,552	(56)
Coke	2,107	3,705	(43)
Ore& Pig iron	4,739	1,032	359
Other	168	(10)	-
Total	9,024	9,279	(3)

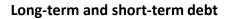
- Revenue and EBITDA maintain record high levels achieved in 1H 2017 despite temporary technical issues which are currently resolved
- Ore & Pig iron segment enjoys comfortable market conditions arisen from by the new Trade legislation supporting domestic EAF steel production in USA and exchange differences favorable for exporters

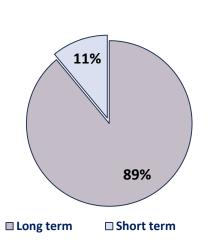
EBITDA y-o-y change

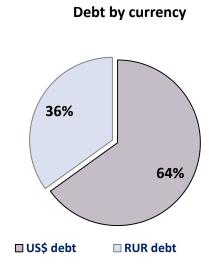


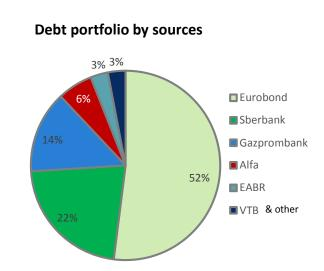
WELL-BALANCED DEBT PORTFOLIO*



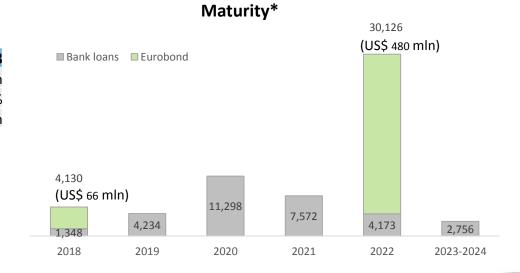








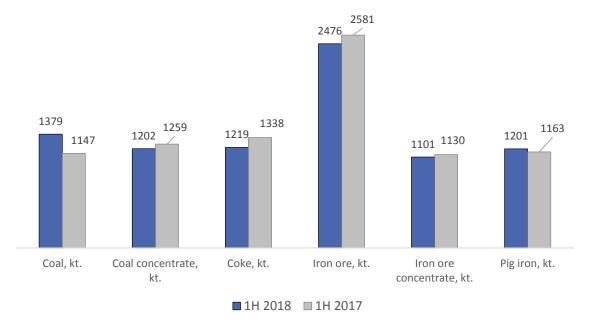
IFRS Debt portfolio parameters	1H 2018
Net debt	RUR 53,747 mln
Average interest rate*	8.14%
Confirmed undrawn facilities as of 30.06.2018*	RUR 50,782 mln



*Management accounts

1H 2018 OPERATIONAL RESULTS





- In 1H 2018 coking coal production 20% higher due to gradual ramp-up of the second stage of Butovskaya and Tikhova mines
- Pig iron production at Tulachermet increased due to successful modernization of the blast furnace No.3 in 2017
- Coal concentrate production 4% less due to processing of new grades of coal from Tikhova mine. Plant modernization, scheduled for the second half of 2018, will increase its productivity

Development in the reporting period

- · A number of technical problems at Butovskaya mine solved, the quality of the coal produced increased
- Kombinat KMAruda develops the second mining stage to ramp up capacity of iron ore production from 4.8 to 7 million tons. With the use of new capacities, iron ore production growth will occur as early as 2019
- About 70 activity issues are scheduled to improve production efficiency
- Annual savings from the Total Optimization Program aimed to encourage employees' work-improvement initiatives, exceed 1.3 billion rubles (management accounts)
- Butovskaya mine introduced an advanced system for accurate positioning of personnel and transport. Due to its use, production safety and efficiency has been increased significantly
- Consolidated system of procurement and inventory management introduced to save significant funds due to the competent distribution of materials and resources



INTERNATIONAL CREDIT RATINGS – CONFIRMED IN 2018



Fitch Ratings

(stable)

May 2018

«Diminished liquidity risk following placement of USD500 million 7.75% notes* due 2022. Liquidity ratio improved to well above 2x, a level more commensurate with the current rating level. Debt repayments remain at manageable levels of around RUB 2 billion in 2017 and RUB 9 billion in 2018»

> - Fitch Ratings June 2017

*Actual interest rate of the notes is 7.5%

Moody's

B2 🏚



(positive)

June 2018

«Vertical integration supports capacity utilization through the cycle. Financial metrics will continue to improve. Coal production will double in two years. liquidity is sufficient to cover the company's debt maturities and other obligations until at least the end of 2018».

> - Moody's Investors Service June 2017

STANDARD &POOR'S

(stable)

May 2018

«Upgrade reflects our view on improved liquidity and capital structure. The company's short-term debt maturities declined to RUB 5 billion (about \$83 million) from over RUB 17 billion (over \$290 million). We also recognize solid operating and financial performance and further improvement in credit metrics».

> - Standard & Poor's July 2017

SA SA SKEUELL BE «As the agency rated the market and competitive positions, it took account of the fact that the company is the largest supplier of commercial pig iron with a share of about RATING OF CREDITWORTHINESS 16% in 2017». ruBBB+



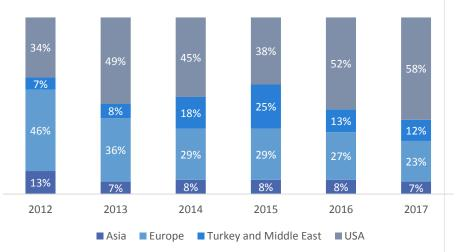
от 10.05.2018

-National rating from Expert RA

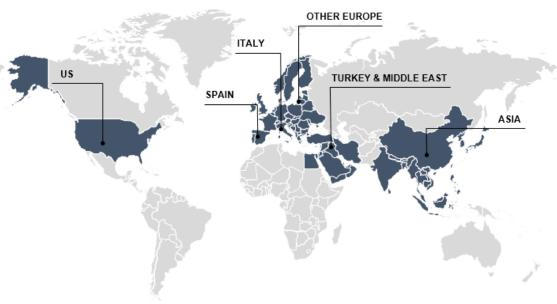
DIVERSIFIED AND STABLE CUSTOMER BASE



IMH pig iron export sales^(1,2)



IMH key export markets (merchant pig iron)



Key customers in 2017 (merchant pig iron)

Traders - 74%































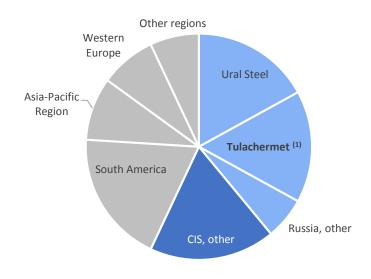




IMH'S MARKET SHARE ON CORE MARKETS



Merchant pig iron global market*, main participants

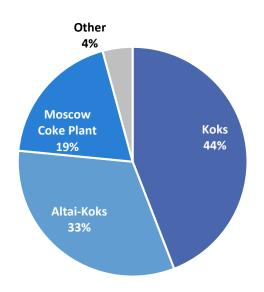


(1) Export sales of pig iron data include sales of Alpicom

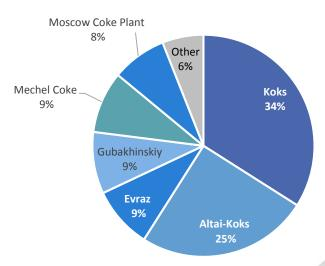
* According to Metall Expert, merchant pig iron market in 2017 accounted to around 12 mln t

- Pig iron is an essential additive to raw material for quality steel production with no adequate substitute product
- Total Russia's share of the global merchant pig iron market is 39% with only two strong suppliers
- Other suppliers of merchant pig iron are unable to meet the demand on the back of numerous closures both connected with bankruptcy during the times of low demand (Brazilia) and environment protection initiatives (China)

IMH is the leader among Russia's merchant coke exporters



IMH is the main Russia's supplier of merchant coke

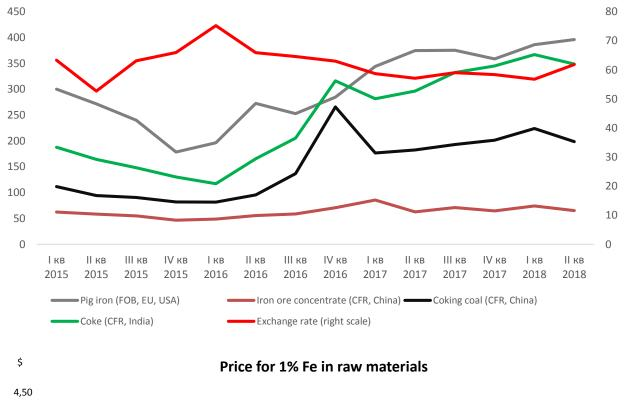


MAIN MARKET PRICE PROCESS TRENDS



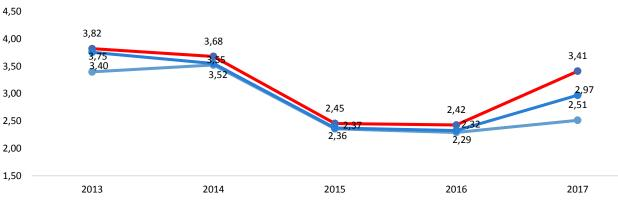
13





Pig iron prices are at their 3-year heights due to:

- (1) Closure of ineffective blast furnaces in China
- (2) Growing demand from the side of EAF-plants in US on the back of 232 Article on the Trade Legislation adoption
- (3) Low inventories
- (4) Less supply volumes available on the market



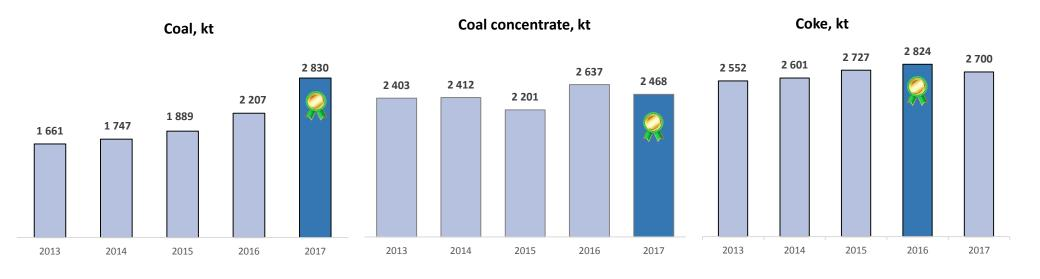
Pig iron is sold with premium due to its high enduser performance.

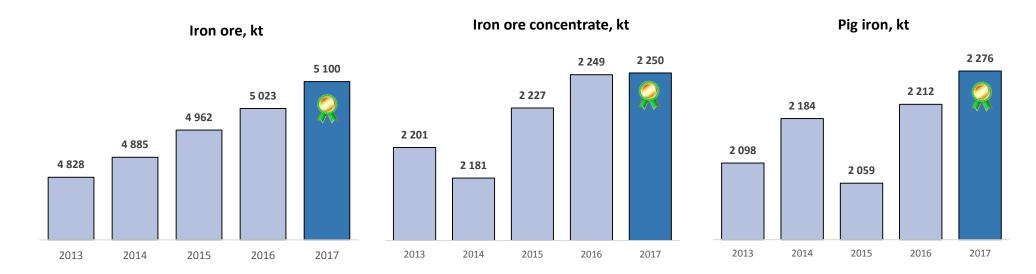
Tulachermet's product is a preferable product due to the low contents of sulfur and phosphorus.

Scrap (CFR, Turkey from USA) Pig iron (FOB, EU, USA) HBI (CFR, Italy)

OPERATIONAL RESULTS DYNAMICS











Industrial metallurgical holding

Management company

115419, Moscow, Russia 2nd Verkhniy mikhailovskiy proezd, 9

Sergey Frolov

Vice president, strategy & communications

Tel.: +7 (495) 725-56-80 #156

<u>frolov@metholding.com</u> <u>www.metholding.ru</u>